
SoftLine Drive-Thru

Your 5,500 lb workhorse that doesn't need a vacation.



Increase throughput by washing a car every 45 seconds while minimizing costs with the new Mark VII Softline Drive-Thru Tunnel. This vigorous workhorse doesn't need a vacation.

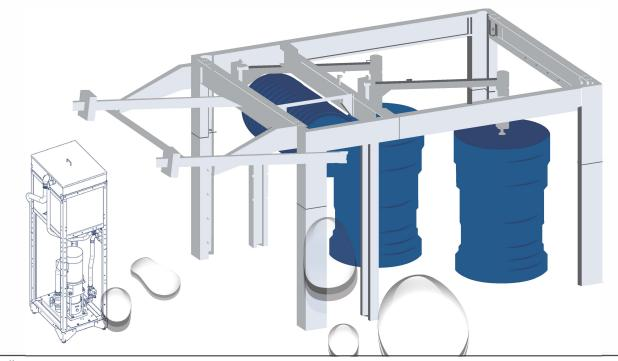
The Softline Drive-Thru is an efficient, robust, and easy-to-maintain machine. This machine is built to last with over 5,500 lbs of power and stability. So, if you're a car dealer, rental facility, or service center looking to increase customer satisfaction while minimizing costs, you've come to the right place.

- All functions (pre-rinse, shampoo, rinse, RO) on one single frame making it compact and easier to fit in smaller spaces.
- Our stainless steel brush station is cut from premium material for stability, durability and corrosion resistance. The powder-coated finishing is available in white, blue or red color options to best suit your brand.
- Save money with the environmentally friendly electrical brush station, which consumes half the power of a hydraulic pump system. Each brush has its own inverter for a more precise adjustment of brush pressure on each vehicle. Plus no more risk of hydraulic leaks.
- The quiet and gentle wash pressure of the top brush is controlled with a combination of pneumatic cylinders and a counterbalance system, making the brush simple yet effective on all vehicles.

- A low-pressure pumping plant is included in the base package (pump, tank, stand as seen below). The pump creates consistent water pressure for all applications, so you can eliminate the risk of poor wash quality in the case of water pressure drop.
- Dual axle ball bearings and shock absorbers make the wrap-around brushes easy to maintain while keeping performance and functionality in mind.
- Patented SofTecs brush material gently and quietly cleans, polishes, and protects your customer's vehicle.

Made in USA

Manufactured in our 120,000 square foot facility in Arvada, CO. You won't need to endure long delivery times and extra shipping costs. Our headquarters in Arvada has been the home of Mark VII Equipment since 1966!



What you get with the purchase a Softline Drive-Thru Tunnel

- Low-pressure pumping plant for consistent water flow
- Shampoo at the front and on the brushes
- 3 brush system
- Rinse rain bar
- Motor control center
- Guide Rails

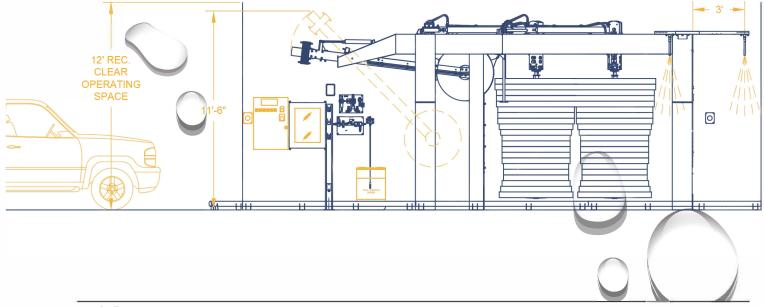
Additional Options:

- Spot free rinse
 - Removes chlorine and minerals from water that cause spotting
- Cooling spray
 - Recommended for locations in hot climates
 - Car is sprayed with coolant prior to chemical application to protect the vehicle's finish
- Dryers

Facility Requirements

- Minimum interior dimension of the carwash bay/building 15'6 W and 12' H
- 32' wash bay or 42' with dryers
- 20' minimum before the bay for vehicle alignment distance
- 15' minimum after the bay for complete clearance of wash equipment prior to exiting
- Voltage requirements
 - At 208V: 45Amps minimum for the brush station plus low pressure pump plus 100 Amps for the FS30 dryers
 - 26 GPM and 1" water line at 40PSI minimum

Invest now to increase throughput and minimize cost.



markvii.net

Carwash means WashTec/Mark VII. Worldwide.



More than **35,000** carwashes worldwide.

WashTec/MarkVII equipment washes over 2.75 million vehicles a day around the globe.

Driving carwash growth in over **70** countries. More than 1,700 employees help us shape the future of the carwash business, including over

More than 1,700 employees help us shape the future of the carwash business, including over **600 service technicians.**

Over **50** years of carwash innovation.

We set the standards in the carwash business – and actively push the market forward.

Focused on providing clean, dry, shiny cars.

markvii.net

In a fille



Mark VII Equipment Inc. Canada | 623 S Service Rd Unit I | Grimsby, ON L3M 4E8 Canada | P: 866.658.9274 | F: 289.235.7950

